

A PASSION FOR PERFORMANCE.

At Volvo Construction Equipment, we're not just coming along for the ride. Developing products and services that raise productivity – we are confident we can lower costs and increase profits for industry experts. Part of the Volvo Group, we are passionate about innovative solutions to help you work smarter – not harder.

Helping you to do more

Doing more with less is a trademark of Volvo Construction Equipment. High productivity has long been married to low energy consumption, ease of use and durability. When it comes to lowering life-cycle costs, Volvo is in a class of its own.

Designed to fit your needs

There is a lot riding on creating solutions that are suited to the particular needs of different industry applications. Innovation often involves high technology – but it doesn't always have to. Some of our best ideas have been simple, based on a clear and deep understanding of our customers' working lives.



You learn a lot in 180 years

Over the years, Volvo has advanced solutions that have revolutionized the use of construction equipment. No other name speaks Safety louder than Volvo. Protecting operators, those around them and minimizing our environmental impact are traditional values that continue to shape our product design philosophy.

We're on your side

We back the Volvo brand with the best people. Volvo is truly a global enterprise, one that is on standby to support customers quickly and efficiently – wherever they are.

We have a passion for performance.











Volvo Trucks

Renault Trucks Mack Trucks













Volvo Construction Equipment

Volvo Financial Services

WORK COMFORTABLY.

It's proven that less fatigue means more productivity. The Volvo cab has it all. It features comfortable operation, both at the controls and in regard to its low noise level. It also has plenty of personal space to make operators feel more at ease.

Comfort cab

The new skid steer loader cab is spacious and safe. It meets the ROPS/FOPS safety standards and offers operators 27% more space over previous models. Increased comfort means extended operator productivity.

Ample storage

Storage space is conveniently located under the left hand armrest. This easily accessible area gives the operator a secure place to store personal items such as keys. There is also a 12V power outlet here.



Interior noise

All models – both canopy and enclosed cab – are designed to limit noise in and around the operator environment. Less noise reduces operator fatigue and creates a more comfortable working environment.

Instrument consoles

Two consoles, positioned in the upper front cab corners, provide easy to read gauges. Simply presented instruments, situated for operator comfort, ensure easy viewing.






Our unique, single loader arm design affords operators many performance advantages. It's durable, it's safe and it provides excellent visibility. With high capacity and built in efficiency, you can perform at a higher level.

Weight distribution

Weight is evenly distributed across the machine providing stability when handling both heavy and light loads. The offset cab and engine compartment counterbalance the unique single loader arm ensuring ultimate stability and balance from side to side.



Vertical lift

Excellent vertical lift that is perfect for truck loading and material handling applications due to the increase in height and reach. Also delivers greater lift capacity for efficiency in repeated load and carry operations.

Radial lift

Radial lift path is the ideal design for ground engaging applications. It's strong, durable and easy to maintain. Radial lift offers increased levels of stability and remains the ideal choice for heavy-duty attachment applications.

EASIER SERVICE. LONGER LIFE.

Access greater uptime with user-friendly serviceability. Perform routine daily checks or access major components - it's all within easy access. This means you spend less time maintaining your machine and more time earning money.

O-ring face seals

Hydraulic connections use o-ring face seal (ORFS) fittings to eliminate hydraulic leaks. ORFS connectors reduce downtime and service costs by providing a 100% leak free joint.






Loader pivot pins

Our loader arm pivot pins are larger and therefore stronger than those used by competitors. They effectively distribute the load over the single arm design for longevity and durability.

Cab tilt

The entire cab can easily be tilted forward by one person with the removal of two bolts from the inside. Gas struts lock into place for simple, safe and quick access to key internal components.





You know the work is out there. And when you can see it all clearly, you get more of it done. Experience leading visibility all around the jobsite. Work in safety. Work with peace of mind. Work with your Volvo skid steer loader.

Cab door

The side door is the entire length of the cab. An unobstructed view provides improved visibility without the challenges found in other side mesh cages used in competitor machines. The door opens wide to 75 degrees ensuring easy entry and exit.





Loader arm service position

The side entry and exit cab makes engaging the loader arm support a one man operation. The operator can safely exit the machine to the side and walk round the rear without passing under the loader arm.

Safety first

The large front window provides an emergency exit 2.5 times bigger than the rear emergency exit in traditional front entry machines. ROPS/FOPS and easy machine exit gives operators peace of mind in the unlikely event of machine roll-over or falling objects.

TAKE A SPIN AROUND.





Versatility

Increased flexibility to handle more jobs with just one machine.



Cab access

Safer side entry access eliminates the need to

climb over a muddy and slippery bucket or attachment.

No DPF

Tier 4 final without the need of a DPF.



Visibility

Single tower loader arm and large top window for

all-around, class-leading visibility.

Service access

Simple, safe access to all service and maintenance haforward-tilting cab and a

areas with a forward-tilting cab and a large rear compartment door.

ATTACH AND GO.

Unleash your machine's true potential with our extensive range of attachments. Our attachments work hard for you increasing your productivity and profitability across segments including building, landscaping, demolition and road construction.

A sample of some of the attachments offered Auger

Powerful, smooth and easy for fast, effective ground hole drilling. Accepts multiple auger bits for application versatility. Hydraulically powered. Protected couplings for dependability, long life and lower costs.

Pallet forks

For pallet and material handling. Heavy-duty design provides fork strength to handle all the loads. Maximum open space between frame structure. Ideal visibility for fast, safe material handling.



6 in 1 bucket

Provides versatile material handling to dig, load, dump, push, grapple and level. Adds machine flexibility for a wide range of applications. Provides good visibility to the attachment edge.

Trencher

Ideal for utility trenching and pipe laying. High torque hydraulic motor. Heavy-duty design for dependability and long life. Provides maximum digging power for faster work. Greater versatility for increased profit opportunity.

Dozer blade

Heavy-duty, dozer blade effectively pushes and removed material. Replaceable wear parts prolong life. Optimum pushing power for fast work in heavy conditions. Year-round versatility, for use in snow and loose dirt.

Hydraulic breaker

Break through hard materials quickly and easily! Delivering consistent impact energy and superior performance, diaphragm breakers require much less maintenance.



Scrap grapple

The easy way to handle bulky or loose material of varying sizes, not just in scrap applications. High-capacity handling with outstanding material retention. Provides excellent ground visibility for safe handling. Strength and durability for long life.

Broom

A wide range of brooms are available for versatility to suit multiple applications. Ideal for fast and effective site cleanup, public maintenance, debris pickup and more. Provides an optimal view for safe, quick work.

BUILT TO RUN. SUPPORTED FOR LIFE.

Volvo will support your skid steer loader with all the parts and service assistance you need. We have a strong team of local dealers on hand to assist you to make sure your machines perform at their best and have a long operating life. Volvo won't let you down.

Dealer support network

Whatever you do, wherever you go, your Volvo Construction Equipment dealer is there with you – around the globe. A comprehensive range of dependable Volvo equipment. Trusted industry experience. Reliable parts and service support. Your local Volvo dealer is in the right place to find the right solution.

State-of-the-art machines require state-of-the-art support and your Volvo dealer can provide a catalogue of services designed to get the most out of your machine, helping you maximise uptime, productivity and resale

value. Your local Volvo dealer can provide a number of sophisticated support offers, including:

Service plans ranging from routine wear inspections, through to comprehensive maintenance and repair agreements.

Analysis and diagnostics to help you understand how your machine is running, highlight potential maintenance issues and identify where performance can be improved.







Service and support

Your dealer is ready to help increase your uptime by attending to your service needs and offering expert support. With trusted industry experience and solutions for all your jobs, Volvo offers first class support.



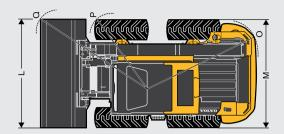
VOLVO C-SERIES SKID STEER LOADERS IN DETAIL.

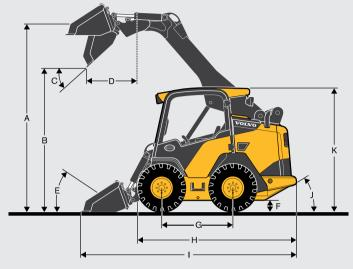






Description	Ur	nits	MC	60C	МС	70C	MC85C		MC95C	
Engine										
Model			KDI 19	03 TCR	KDI 19	03 TCR	KDI 19	03 TCR	KDI 20	54 TCR
Cylinders			3	3	;	3		3		4
Fuel type			Die	sel	Die	esel	Die	esel	Die	esel
Displacement	cm ³	in ³	1 860	113.5	1 860	113.5	1 860	113.5	2 481	151.4
Aspiration			Tui	rbo	Tu	rbo	Tu	rbo	Tu	rbo
Cooling system			Liquid		Liquid		Liquid		Liquid	
Horsepower										
SAE gross power	kW	hp	36	48	42	56	42	56	46	62
SAE net power	kW	hp	35.5	47.2	41.5	55.1	41.1	55.1	45.1	60.5
@ engine speed		@ rpm	2,6	000	2,6	000	2,6	600	2,6	500
Max. gross torque	Nm	lb-ft	225	165.9	225	165.9	225	165.9	300	221.2
@ engine speed		@ rpm	1,5	000	1,5	500	1,5	500	1,5	500
Max. no load speed		rpm	2,7	50	2,7	'50	2,7	750	2,	750
Electrical system										
Battery		V - Ah	12 -			109		109		- 109
Alternator		Ah	8			00		00		00
Starter	kW	hp	2	2.72	2	2.72	2	2.72	2	2.72
Drivetrain										
Tires/tracks			10x16.5	5 - 8 PR	10x16.5	5 - 8 PR	10x16.	5 - 8 PR	10x16.	5 - 8 PR
Hydraulics system-loader			70	405	70	405	70	405	70	405
Std hydraulic pump output flow @ rated rpm	lpm	gpm	70	18.5	70	18.5	70	18.5	70	18.5
High flow pump output @ rated rpm	lpm	gpm	-	-	100	26.4	100	26.4	100	26.4
Engine speed		rpm	2,6			300		300		300
System pressure	bar	psi	230	3,335	230	3,335	230	3,335	230	3,335
Service capacities Cooling system		US gal	10	2.6	10	2.6	10	2.6	10	2.6
Engine crankcase with filter, change	' 	oo gal	9.75	10.3	9.75	10.3	9.75	10.3	9.75	10.3
Fuel tank	<u>'</u>	US gal	98	25.9	98	25.9	98	25.9	98	25.9
Hydraulic system - total capacity	i	US gal	43.5	11.5	43.5	11.5	43.5	11.5	43.5	11.5
Hydraulic reservoir capacity	i	US gal	26	6.9	26	6.9	26	6.9	26	6.9
Performance		oo ga	20	0.0	20	0.0	20	0.0	20	0.0
Lift arm path			Ra	dial	Ra	dial	Ver	tical	Ver	tical
Rated operating capacity (SAE)	kg	lbs	612	1,350	703	1,550	794	1,750	862	1,900
Tipping capacity (SAE)	kg	lbs	1 356	2,989	1 406	3,100	1 587	3,500	1 723	3,800
Operating weight (SAE)	kg	lbs	2 791	6,153	2 883	6,355	3 050	6,724	3 200	7,054
Breakout force, lift	kg	lbs	1 440	3,175	1 770	3,902	1 570	3,461	1 570	3,461
Breakout force, curl	kg	lbs	1 820	4,012	1 820	4,012	2 140	4,718	2 140	4,718
Maximum travel speed	, ,									
Single speed	km/h	mph	12	7.5	12	7.5	12	7.5	12	7.5
Two speed	km/h	mph	-	-	9 / 18.5	5.6 / 11.5	9 / 18.5	5.6 / 11.5	9 / 18.5	5.6 / 11.5
Cycle time							3.3.2.10			
Raise (lifting)		seconds	2	.8	3	.2	4	.3	4	1.3
Lower (power down)		seconds	1	.4	1	.8	2	2.7	2	2.7
Curl		seconds	1	.4	1	.4	1.6		1.6	
Dump		seconds	1	.8	1	.8	2	2.0	2	2.0
									2.0	





Description	Uni	ts	МС	60C	МС	70C	MC	85C	MC95C	
A Height to hinge pin	mm	in	3 000	118.1	3 000	118.1	3 000	118.1	3 000	118.1
B Dump height	mm	in	2 260	89	2 260	89	2 260	89	2 260	89
C Dump angle		۰	4	2	4	2	4	2	4	2
D Dump reach	mm	in	560	22	560	22	860	33.8	860	33.8
E Roll back angle		۰	30		30		30		30	
F Ground clearance	mm	in	210	8.3	210	8.3	210	8.3	210	8.3
G Wheelbase	mm	in	1 070	42.1	1 070	42.1	1 070	42.1	1 070	42.1
H Overall length (L/bucket)	mm	in	2 740	107.9	2 740	107.9	2 780	109.4	2 780	109.4
I Overall length (W/bucket)	mm	in	3 490	137.4	3 490	137.4	3 530	139	3 530	139
J Angle of departure		0	25		25		25		25	
K Overall height	mm	in	1 980	78	1 980	78	1 980	78	1 980	78
L Bucket width	mm	in	1 524	60	1 676	66	1 676	66	1 676	66
M Over tire width (L/bucket)	mm	in	1 520	59.8	1 600	63	1 600	63	1 600	63
O Turning radius rear	mm	in	1 650	65	1 650	65	1 650	65	1 650	65
P Turning radius front L/bucket	mm	in	1 010	39.8	1 010	39.8	1 140	44.9	1 140	44.9
Q Turning radius front W/bucket	mm	in	2 090	82.3	2 090	82.3	2 090	82.3	2 090	82.3

Pallet forks MC60C	THE STATE OF THE S	Overall height		Overall width		Overall length		Adjustable tine spacing				Pallet fork rating		Overall weight	
MC70C MC85C		mm	in	mm	in	mm	in	mm	in	mm	in	kg	lbs	kg	lbs
MC95C	PF-42	984	38.75	1 194	45.75	1 313	51.7	229	9	1 143	45	2 722	6,000	206	455
	PF-48	984	38.75	1 194	45.75	1 466	57.7	229	9	1 143	45	2 722	6,000	218	480

Data according to bucket type											
	Bucket	Wic	dth	Len	Length		Height		ight	Heaped cap	
		mm	in	mm	in	mm	in	kg	lbs	m³	cf ³
MC60C	General Purpose Bucket	1 372	54	800	31.5	521	20.5	136	300	0.33	11.5
MC70C	General Purpose Bucket	1 524	60	800	31.5	521	20.5	146	322	0.36	12.7
MC85C	General Purpose Bucket	1 676	66	800	31.5	521	20.5	200	441	0.39	13.9
MC95C	General Purpose Bucket	1 829	72	800	31.5	521	20.5	215	473	0.43	15.2
	Landscape Bucket	1 372	54	953	37.5	521	20.5	148	327	0.40	14.2
	Landscape Bucket	1 524	60	953	37.5	521	20.5	160	352	0.45	15.8
	Landscape Bucket	1 676	66	953	37.5	521	20.5	217	479	0.49	17.2
	Landscape Bucket	1 829	72	953	38.0	521	20.5	232	511	0.54	18.9
	Multi Purpose Bucket	1 524	60	953	37.5	701	27.6	203	447	0.35	12.2
	Multi Purpose Bucket	1 676	66	953	37.5	701	27.6	259	572	0.45	15.8
	Multi Purpose Bucket	1 829	72	953	37.5	701	27.6	352	775	0.57	20.0


VOLVO C-SERIES SKID STEER LOADERS IN DETAIL.

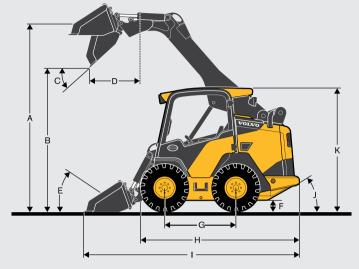






Description	Uı	nits	MC1	MC110C		15C	MC135C		
Engine									
Model			TCA	E-55	TCA	E-55	TCAE-55		
Cylinders			4	4	4	4	4		
Fuel type			Die	esel	Die	esel	Diesel		
Displacement	cm ³	in ³	4 399	268	4 399	268	4 399	268	
Aspiration			Tu	rbo	Tui	rbo	Tu	rbo	
Cooling system			Water		Wa	iter	W	ater	
Horsepower									
SAE gross power	kW	hp	55	74	55	74	55	74	
SAE net power	kW	hp	54.5	72.6	54.5	72.6	54.5	72.6	
@ engine speed		@ rpm		200	2,2			200	
Max. gross torque	Nm	lb-ft	400	295	400	295	400	295	
@ engine speed		@ rpm		200		200		200	
Max. no load speed		rpm		150	2,4			450	
Electrical system		ipiii	- , '	.00	۷, ۱	00	ے,	100	
Battery		V - Ah	19 -	109	19 -	109	19 -	- 109	
Alternator		Ah		5	9			95	
Starter	kW	hp	4.2	5.63	4.2	5.63	4.2	5.63	
Drivetrain	KVV	пр	4.2	5.05	4.2	3.03	4.2	3.03	
Tires/tracks				- 10 PR	19v165	- 10 PR	10v16F	5 - 10 PR	
Hydraulics system-loader			12/10.0	10110	12/10.0	TOTIC	12/10/0	7 1011	
Std hydraulic pump output flow @ rated rpm	lpm	gpm	90	24	90	24	90	24	
			125	33	125	33	125	33	
High flow pump output @ rated rpm	lpm	gpm		450	2,4			450	
Engine speed	la a u	rpm	230	3,335	230	3,335	230	3,335	
System pressure	bar	psi	230	5,550	230	3,330	230	3,330	
Service capacities		110 1	155	4.1	155	4.1	155	4.1	
Cooling system	!	US gal	15.5	4.1	15.5	4.1	15.5	4.1	
Engine crankcase with filter, change	!	qt	15	15.9	15	15.9	15	15.9	
Fuel tank	1	US gal	103	27.2	103	27.2	103	27.2	
Hydraulic system - total capacity	!	US gal	60	15.9	60	15.9	60	15.9	
Hydraulic reservoir capacity	1	US gal	26	6.9	26	6.9	26	6.9	
Performance									
Lift arm path				dial	Ver			tical	
Rated operating capacity (SAE)	kg	lbs	1 021	2,250	1 179	2,600	1 361	3,000	
Tipping capacity (SAE)	kg	lbs 	2 226	4,908	2 471	5,448	2 732	6,024	
Operating weight (SAE)	kg	lbs	3608	7,954	3734	8,232	4107	9,054	
Breakout force, lift	kg	lbs	2 669	5,884	2 669	5,884	2 634	5,809	
Breakout force, curl	kg	lbs	2 585	5,699	2 585	5,699	3 260	7,187	
Maximum travel speed									
Single speed	km/h	mph	10.9	6.8	10.9	6.8	10.9	6.8	
Two speed	km/h	mph	10.9 / 20	6.8 / 12.4	10.9 / 20	6.8 / 12.4	10.9 / 20	6.8 / 12.4	
Cycle time									
Raise (lifting)		seconds		.5	5			5.1	
Lower (power down)		seconds	2	.3	3	.5	3	3.5	
Curl		seconds	1	.4	1.4		1.7		
Dump		seconds	nds 1.8		1	.8	2.3		





Description	Uni	ts	MC	:110C	MC1	15C	MC135C		
A Height to hinge pin	mm	in	3 175	125	3 175	125	3 175	125	
B Dump height	mm	in	2 460	96.9	2 460	96.9	2 460	96.9	
C Dump angle		0		42	4	2	4	2	
D Dump reach	mm	in	590	23.2	870	34.3	900	35.4	
E Roll back angle		0	;	30	3	0	3	0	
F Ground clearance	mm	in	238	9.4	238	9.4	238	9.4	
G Wheelbase	mm	in	1 242	48.9	1 242	48.9	1 242	48.9	
H Overall length (L/bucket)	mm	in	2 940	115.7	2 940	115.7	3 030	119.3	
I Overall length (W/bucket)	mm	in	3 690	145.3	3 690	145.3	3 780	148.8	
J Angle of departure		0	2	28.7	28	3.7	28	3.7	
K Overall height	mm	in	2 090	82.3	2 090	82.3	2 090	82.3	
L Bucket width	mm	in	1 829	72	1 829	72	1 829	72	
M Over tire width (L/bucket)	mm	in	1 820	71.7	1 820	71.7	1 820	71.7	
O Turning radius rear	mm	in	1 760	69.3	1 760	69.3	1 760	69.3	
P Turning radius front L/bucket	mm	in	1 010	39.8	1 010	39.8	1 140	44.9	
Q Turning radius front W/bucket	mm	in	2 200	86.6	2 200	86.6	2 200	86.6	

Pallet forks MC110C	A PL	Overall height		Overall width		Overall length		Adjustable tine spacing				Pallet fork rating		Overall weight	
MC115C		mm	in	mm	in	mm	in	mm	in	mm	in	kg	lbs	kg	lbs
MC135C	PF-42	984	38.75	1 194	45.75	1 313	51.7	229	9	1 143	45	2 722	6,000	206	455
	PF-48	984	38.75	1 194	45.75	1 466	57.7	229	9	1 143	45	2 722	6,000	218	480

Data according to bucket type				H H H							
	Bucket	Wid	dth	Len	gth	Hei	Height		Weight		ed cap
		mm	in	mm	in	mm	in	kg	lbs	m³	cf ³
MC110C	General Purpose Bucket	1 829	72	800	31.5	521	20.5	215	473	0.43	15.2
MC115C	General Purpose Bucket	1 981	78	800	31.5	521	20.5	246	543	0.47	16.5
MC135C	General Purpose Bucket	2 134	84	800	31.5	521	20.5	261	576	0.50	17.8
	Landscape Bucket	1 829	72	953	38.0	521	20.5	232	511	0.54	18.9
	Landscape Bucket	1 981	78	953	37.5	521	20.5	264	582	0.58	20.5
	Landscape Bucket	2 134	84	953	37.5	521	20.5	279	615	0.63	22.3
	Multi Purpose Bucket	1 829	72	953	37.5	701	27.6	352	775	0.57	20.0
	Multi Purpose Bucket	1 981	78	953	37.5	701	27.6	382	842	0.61	21.7
	Multi Purpose Bucket	2 134	84	953	37.5	701	27.6	401	884	0.66	23.4

EQUIPMENT.

● = Standard ○ = Optional	мсеос	MC70C	MC85C	MC95C	MC110C	MC115C	MC135C
Engine					_		_
3-cylinder, 12 valve, electronic common rail, liquid-cooled, direct-injection, turbocharged diesel engine	•	•	•	-	-	-	-
4-cylinder, 16-valve, electronic common rail, liquid-cooled, direct- injection, turbocharged diesel engine	-	-	-	•	•	•	•
Meet US EPA-Tier 4f	•	•	•	•	•	•	•
Self-cleaning, dual-element air cleaner, including primary filter and safety element	•	•	•	•	-	-	-
Self cleaning, triple stage air cleaner, including built-in pre- cleaner with active scavenging, primary filter and safety element	-	-	-	-	•	•	•
12-Volt heavy-duty starter	•	•	•	•	•	•	•
Alternator with internal regulator	•	•	•	•	•	•	•
Grid heater	•	•	•	•	•	•	•
Quick cycle engine preheat	•	•	•	•	•	•	•
Engine oil remote drain hose	•	•	•	•	•	•	•
High-capacity radiator	•	•	•	•	•	•	•
Top mounted, hydraulic oil cooler	•	•	•	•	•	•	•
Auto-idling	•	•	•	•	•	•	•
Reversible fan	0	0	0	0	0	0	0
Maintenance-free Diesel Oxidation Catalyst (DOC)	•	•	•	•	-	-	-
Spark arrestor muffler	0	0	0	0	0	0	0
Engine block heater 110V	0	0	0	0	0	0	0
External pre-cleaner (cyclonic type)	0	0	0	0	0	0	0
Cab, canopy equipment							
Isolation mounted canopy, FOPS & ROPS, with low left-hand side door	•	•	•	•	•	•	•
Isolation mounted, heated fully glazed sealed and pressurized cab, FOPS & ROPS, washer/ wiper and sliding left hand window	0	0	0	0	0	0	0
Isolation mounted, Air conditioned/heated fully glazed sealed and pressurized cab, FOPS & ROPS, washer/wiper and sliding left hand window	-	0	0	0	0	0	0
Right-hand laminated glass	•	•	•	•	•	•	•
Cab access step	•	•	•	•	•	•	•
Top window	•	•	•	•	•	•	•
In-cab rearview mirror	•	•	•	•	•	•	•
Interior light	•	•	•	•	•	•	•
Pod stroage area	•	•	•	•	•	•	•
12-Volt power accessory outlet	•	•	•	•	•	•	•
Cup holder	•	•	•	•	•	•	•
Emergency exit through front windshield	•	•	•	•	•	•	•

● = Standard ○ = Optional	MC60C	MC70C	MC85C	MC95C	MC110C	MC115C	MC135C
Radio with Aux. In	0	0	0	0	0	0	0
In-cab fuse panel	•	•	•	•	•	•	•
In-cab analog hourmeter	0	0	0	0	0	0	0
Control panel							
Engine start/stop key switch	•	•	•	•	•	•	•
Electronic hand throttle	•	•	•	•	•	•	•
Electric lift and tilt hydraulic lockouts	•	•	•	•	•	•	•
Park brake switch	•	•	•	•	•	•	•
Full audible and visual warning systems (Charge pressure, Coolant temperature, Hydraulic oil and Engine oil pressure, Air filter restriction, Alternator)	•	•	•	•	•	•	•
Fuel gauge	•	•	•	•	•	•	•
Coolant temperature gauge	•	•	•	•	•	•	•
Hydraulic oil temprature gauge	•	•	•	•	•	•	•
Hourmeter	•	•	•	•	•	•	•
Keyless start with immobilizer	0	0	0	0	0	0	0
Controls							
3-way function levers	•	•	•	•	•	•	•
7-way function levers, with 14-pin connector	0	0	0	0	0	0	0
Operator modes	•	•	•	•	•	•	•
Control pattern selection: ISO or H-pattern	0	0	0	0	0	0	0
Foot throttle	•	•	•	•	•	•	•
Seats and seat belts							
Operator seat bar	•	•	•	•	•	•	•
Static seat, vinyl	0	0	0	0	0	0	0
Mechanical suspension seat, vinyl	•	•	•	•	•	•	•
Air suspension seat, heated, with adjustable control pods, vinyl	0	0	0	0	0	0	0
Air suspension seat, heated, with adjustable control pods, cloth	0	0	0	0	0	0	0
2" retractable seat belt	•	•	•	•	•	•	•
3" retractable seat belt	0	0	0	0	0	0	0
3pts 2" retractable seat belt	0	0	0	0	0	0	0
3pts 3" retractable seat belt	0	0	0	0	0	0	0
Lighting & warning							
2 front 50-Watt work lights	•	•	•	•	•	•	•
1 rear 50-Watt work light (2 if AC)	•	•	•	•	•	•	•
Additional (2nd) 50-Watt work light (if no AC)	0	0	0	0	0	0	0
Rotating beacon	0	0	0	0	0	0	0
Back-up alarm with rear light	•	•	•	•	•	•	•
White noise back-up alarm	0	0	0	0	0	0	0
Road light kit, including rear view mirrors	0	0	0	0	0	0	0
Loader arm & Hydraulic functio	ns						
Radial lift	•	•	-	-	•	-	-
Vertical lift	_	-	•	•	-	•	•

Parallel lift (raise)

• = Standard ∘ = Optional Loader arm & Hydraulic functions Lift-arm mounted auxiliary hydraulics (Flat face couplers) Left hand mounted auxiliary 0 0 0 0 0 couplers Low flow case drain return line • High flow auxiliary hydraulics 0 0 0 0 0 0 Mechanical attachment bracket • • Assisted attachment bracket 0 0 0 0 0 0 0 Boom Suspension System 0 0 0 0 0 0 Float function Creep control 0 0 0 0 0 0 0 Hardide pivot pins (loader to 0 0 0 0 0 0 0 coupler) Driveline, undercarriage 2 servo-assisted variable displacement piston pumps mounted in tandem 2 fixed displacement high torque motors 2-speed 0 0 0 0 0 0 Heavy-duty lug tires 0 0 0 0 0 0 Heavy-duty wide flotation lug tires 0 0 0 0 0 0 0 Non-pneumatic solid tires 0 0 0 0 0 0 0 Non-pneumatic cushioned solid 0 0 0 0 0 0 0 Hydraulic park brake • Twine cutter 0 0 0 0 0 0 0 Maintenance Lockable rear service door Heavy-duty, maintenance-free battery – 1000CCA Master electrical shut-off switch Lockable fuel cab Tilting canopy/cab Lift-arm support strut Emergency boom lower valve Segment protection packages Equip your Skid Steer Loader with special application packages, including: FOPS level 2 roof guard Front screen guard Heavy duty rear bar Tilt cylinder guard Lexan screen Mud guards and fuel cap protection

Contact your local dealer for more info

SELECTION OF VOLVO OPTIONAL EQUIPMENT

Heated cab with air conditionning for year-round comfort



Choice of Tire to best suit your job



High flow auxiliary hydraulics



2-speed option helps you get the job done faster



Volvo assisted attachment bracket allows the operator to change attachment from the seat



VOLVO CONSTRUCTION EQUIPMENT



VOLVO

Volvo Construction Equipment www.volvoce.com