


Terex[®] Minerals Processing Systems Canica VSI

VERTICAL SHAFT IMPACT CRUSHERS



SERVING THE INDUSTRY SINCE 1974



Vertical Shaft Impactor Benefits

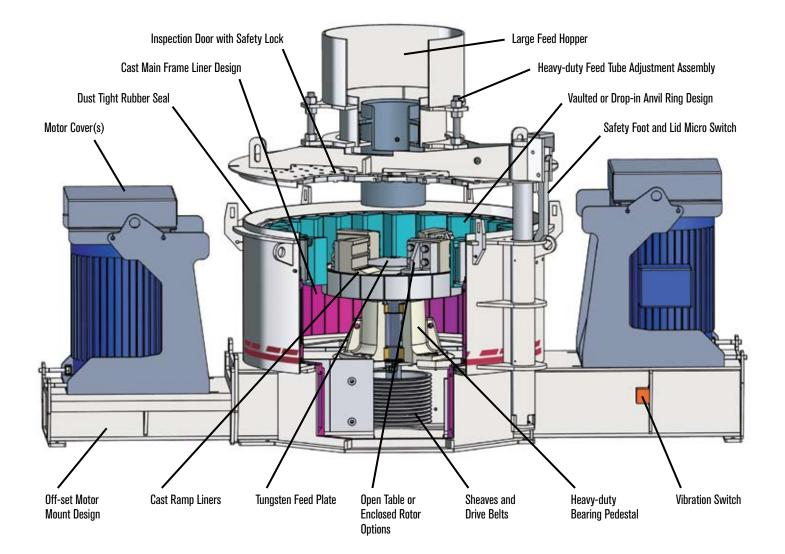
- Very cubicle product
- Benificiation of material (elimination of soft stone)
- Gradation consistency
- High product yield
- High fracture percentage
- Simple maintenance
- High throughput capacity
- Low capital investment

The Terex[®] Canica VSI Advantage

- Simple open table and enclosed rotor designs provide reliable performance and low maintenance
- · High load capacity bearings extend operating life
- Multiple internal crusher configuration options
- Pinion gear drive option for models 2050 through 2500
- Fully equipped test crushing facility
- Reliable parts and service from experienced dealer organization
- 3 year crusher warranty







FLEXIBLE SOLUTIONS

A properly configured VSI is the key to minimizing wear costs and downtime, and maximizing profits. Therefore, we offer a full range of open shoe table and enclosed rotor systems to match your production and operational needs.

Interchangeable Crushing Chambers



Shoe and Anvil (HD Series)



Large Feed, Mild to Medium-Abrasive Materials

Shoe and anvil configuration offers high tonnage of chip production, high reduction ratios and feed size flexibility.



Rock on Anvil (ROS Series)



High Reduction in Medium Abrasive Materials

Enclosed rotor and anvils combine the grinding action of the rotor with the high efficiency reduction of anvils.



Rock on Rock (ROR Series)



For All Rock Types and the Most Abrasive Materials

Enclosed rotor and rock box configuration causes rock on rock crushing which produces the best shaped and most consistent material with the lowest wear cost.

Test Crushing



We offer material test crushing as a free service to ensure the Terex[®] Canica VSI crusher selected for your application is the appropriate size and configuration to meet your needs.

A full size vertical shaft impact crusher duplicates each of the models in the Terex[®] Canica family of crushers.

Internal Configuration Options



Heavy-Duty Table




Rock On Rock Rotor



Anvil Ring Rotor



Vaulted Anvil Ring Assembly



Stob Anvil Ring Assembly

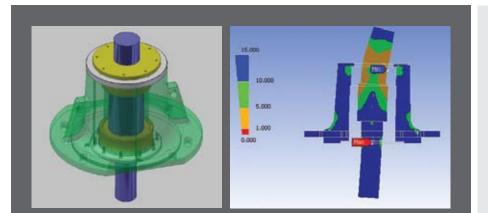


Rock Box

HIGH OUTPUT. LOW COST OF OWNERSHIP.



Configurations to Meet Your Needs – Portable, Stationary and Combination



High Bearing Capacity

The highly advanced Terex[®] Canica VSI, engineered by our team of experts utilizing finite element analysis, is built tough for long life and high production capability.

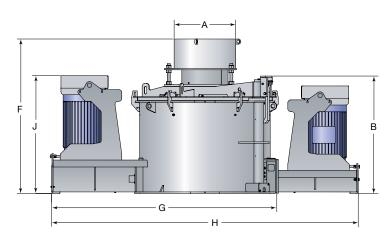


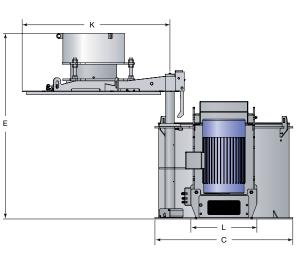
Conversion Kit

With a Terex[®] Canica Crushing Chamber Conversion Kit, you can benefit from all of the latest advancements in high chrome, ceramic, and tungsten carbide technologies in most existing VSI crushers.

Contact our sales department for details.

Technical Specifications





Model	1200	1400	2000SD Single Drive	2000DD Twin Drive	2050	100	2300	105	2350	2500	3000
A	18"	26"	29"	37"	42"	37.5"	42"	38"	42"	48"	48"
Feed Hopper	457 mm	660 mm	737 mm	940 mm	1067 mm	953 mm	1067 mm	965 mm	1067 mm	1219 mm	1219 mm
B	53"	55"	70"	70"	80"	70"	80"	75"	80"	77"	85"
Crusher Height	1346 mm	1397 mm	1778 mm	1778 mm	2032 mm	1778 mm	2032 mm	1905 mm	2032 mm	1956 mm	2159 mm
C	50"	65"	85"	85"	90"	95"	94"	95"	94"	107"	125"
Crusher Width	1356 mm	1651 mm	2159 mm	2159 mm	2286 mm	2413 mm	2388 mm	2413 mm	2388 mm	2718 mm	3175 mm
E	87"	93"	109"	109"	128"	115.5"	128"	119"	128"	119"	126"
Height, Open	2210 mm	2362 mm	2769 mm	2769 mm	3251 mm	2934 mm	3251 mm	3023 mm	3251 mm	3023 mm	3200 mm
F	65"	72"	87"	87"	105"	92.5"	105"	96"	105"	98"	102"
Height, Operating	1651 mm	1829 mm	2209 mm	2209 mm	2667 mm	2350 mm	2667 mm	2438 mm	2667 mm	2489 mm	2591 mm
G	90"	118"	151"	151"	153"	151.5"	153"	151.5"	153"	162"	180"
Single Electric Base	2286 mm	2997 mm	3835 mm	3835 mm	3886 mm	3848 mm	3886 mm	3848 mm	3886 mm	4115 mm	4572 mm
H Dual Electric Base	no	no	no	196" 4978 mm	208" 5283 mm	216" 5486 mm	236" 5994 mm				
J	38"	55"	69"	69"	80"	74.5"	80"	74.5"	80"	69"	72"
Motor Mount Height	965 mm	1397 mm	1753 mm	1753 mm	2032 mm	1892 mm	2032 mm	1892 mm	2032 mm	1753 mm	1829 mm
K	53"	66"	84"	84"	91"	96.5"	101"	96.5"	101"	106"	127"
Lid Swing Radius	1346 mm	1676 mm	2134 mm	2134 mm	2311 mm	2451 mm	2565 mm	2451 mm	2565 mm	2692 mm	3226 mm
L	26"	34"	42"	42"	44"	42"	44"	42"	44"	42"	49"
Motor Mount Width	660 mm	864 mm	1067 mm	1067 mm	1118 mm	1067 mm	1118 mm	1067 mm	1118 mm	1067 mm	1245 mm
*Crusher Weight	8,000	12,000	24,220	27,500	31,000	31,200	34,000	40,000	36,000	51,000	58,000
Ibs (kg)	(3629)	(5443)	(10,986)	(12,474)	(14,062	(14,152)	(15,423)	(18,144)	(16,330)	(23,134)	(26,309)
Maximum Feed Size Longest Dimension (Open Table)	1-1/2" 38 mm	2" 51 mm	4" 102 mm	4" 102 mm	4" 102 mm	5" 127 mm	5" 127 mm	6" 152 mm	6" & 8" 152 mm & 203 mm	8" & 10" 203 mm & 254 mm	12" 305 mm
**Maximum Through-put Capacity TPH (tonnes) (Open Table)	70 TPH (64)	125 TPH (113)	250 TPH (227)	350 TPH (317)	400 TPH (363)	400 TPH (363)	500 TPH (454)	500 TPH (454)	600 TPH (544)	800 TPH (726)	1000 TPH (907)
Horsepower (kW) for Maximum Through-put (depending on application)	50-150 (37-112)	100-250 (75-186)	200-400 (149-248)	400-700 (298-522)	400-700 (298-522)	400-700 (298-522)	400-700 (298-522)	500-800 (373-594)	500-800 (373-594)	600-1000 (447-746)	700-1200 (522-894)

Note: *Weights are without motors. **Feed size and tons per hour dependent on type of feed and HP available. Consult factory for enclosed rotor capacities.





Terex[®] Minerals Processing Systems

North America +1 (800) 248-3821

Hosur, India +91 4344 302000



+91 11 4361 0000

Delhi, India

Europe, Africa, Middle East +44 (0) 28 82 418 790

Kuala Lumpur, Malaysia +60 3 5631 6199 Australia +61 3 8551 9300

Bangkok, Thailand +66 38 214761

Give us a call to learn more about our extensive equipment range.

www.terexmps.com

Effective Date: February 2011. Product specifications and prices are subject to change without notice or obligation. The photographs and/or drawings in this document are for illustrative purposes only. Refer to the appropriate Operator's Manual for instructions on the proper use of this equipment. Failure to follow the appropriate Operator's Manual when using our equipment or to otherwise act irresponsibly may result in serious injury or death. The only warranty applicable to our equipment is the standard written warranty applicable to the particular product and sale and Terex makes no other warranty, express or implied. Products and services listed may be trademarks, service marks or trade-names of Terex Corporation and/or its subsidiaries in the USA and other countries. All rights are reserved. Terex is a registered trademark of Terex Corporation in the USA and many other countries. © 2011 Terex Corporation.

Terex[®] Minerals Processing Systems Form 25522 (2/11)



WORKS FOR YOU.